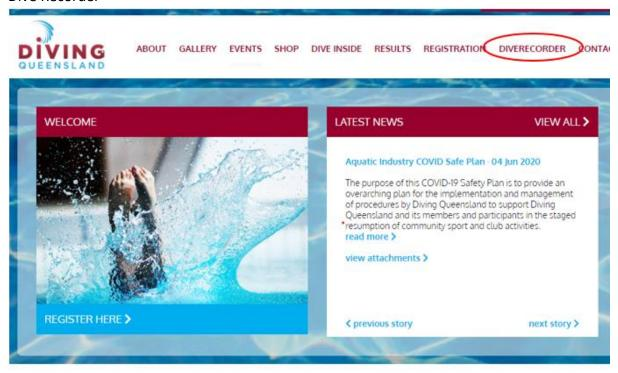


"HOW TO ENTER DIVE SHEETS IN DIVE RECORDER FOR A DIVING QLD COMPETITION"

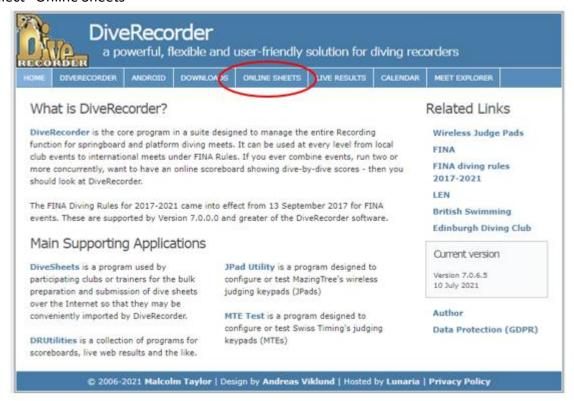
STEP 1

- Diving Queensland Website: https://www.divinggld.org.au/home/
- 2. Dive Recorder



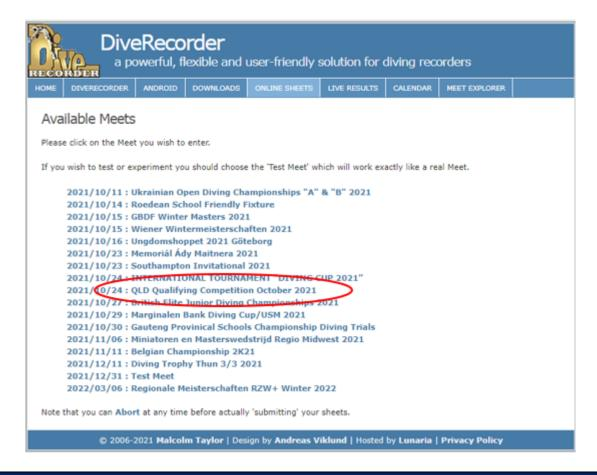
STEP 2

1. Select "Online Sheets"



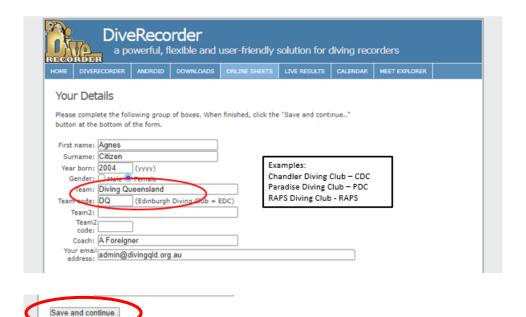


1. Select the competition to which you are competing in.



STEP 4

- 1. Fill in all Athlete details, using correct format (uppercase/lowercase)
- 2. Check email is correct
- 3. Save and Continue



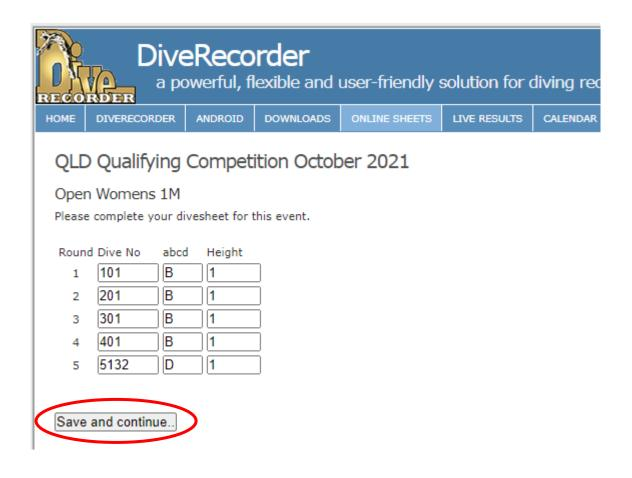


1. Click on Event you are entering



STEP 6

- 1. Input dive numbers tab through each field.
- 2. Its very important to enter the dives in the way they will be competed. Each age category has a set criteria please click here for further information.
- 3. If you are satisfied with dive numbers/positions Save and Continue





- 1. This is where you double check that you have entered your dives correctly
- 2. If you are happy with what you have entered, click "Next Event or Finish"



QLD Qualifying Competition October 2021

Open Womens 1M

Please check your divesheet for this event.

If any dive is highlighted in yellow, you will need to go back and correct it..

Round	Dive	Description	Pos	Board	DD
1	101	Forward Dive	В	1	1.3
2	201	Back Dive	В	1	1.6
3	301	Reverse Dive	В	1	1.7
4	401	Inward Dive	В	1	1.5
5	5132	Forward 11/2 Somersaults 1 Twist	D	1	2.2

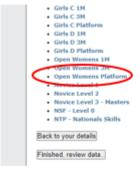
Next event or .. finish

Change divesheet

Note: The DDs shown above are taken from the FINA table as adjusted by the Meet Recorder. In some Novice events the DDs are subject to custom rules so the above ones may not appear to be 'correct'. However, you need not worry as the Recorder will adjust them for you as necessary.

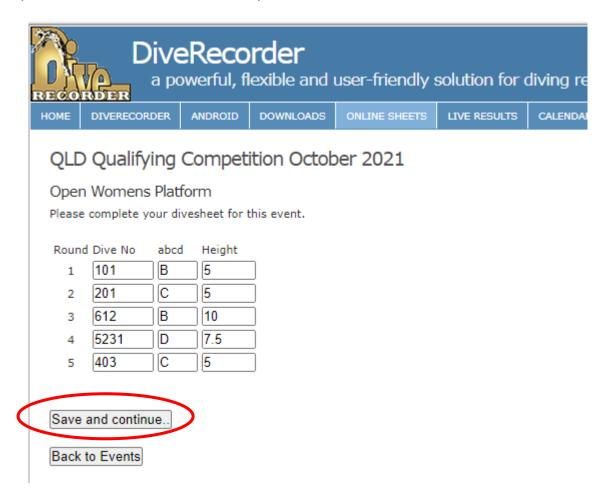
STEP 8

1. If you are competing more than one board, click on the next event you wish to enter your dive list



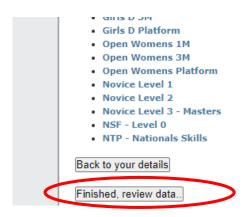


- 1. Input dive numbers tab through each field.
- 2. Its very important to enter the dives in the way they will be competed. Each age category has a set criteria please click here for further information.
- 3. If you are satisfied with dive numbers/positions Save and Continue



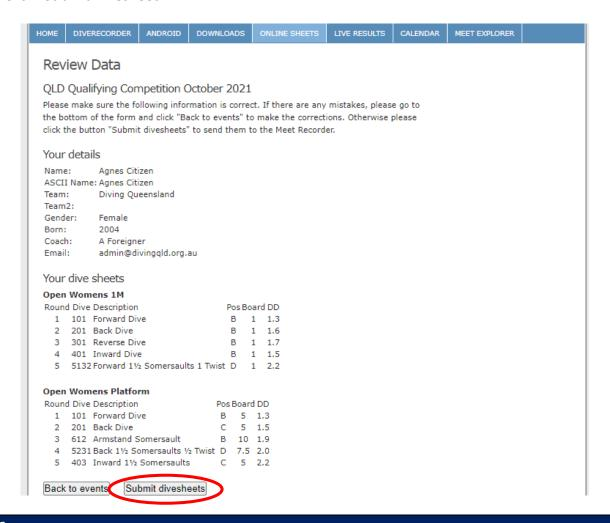
STEP 10

- 1. This will take you back to your event list and if you have entered all you dive lists
- 2. Click "Finished, review data"





- 1. Once you have reviewed all your data and are happy with your dive lists and double checked your Athlete details and email address.
- 2. Click "Submit Divesheet"



STEP 12

If you have done everything correctly, this is the screen you should see and you will have received a confirmation email via the address you entered.





EXAMPLE BELOW

Dear Agnes

*** QLD Qualifying Competition October 2021 ***

The Meet Recorder has been advised that your divesheets have been submitted. The Recorder's email address is: competitions@divingqld.org.au; toni2e@yahoo.com.au

A copy of the information is listed below and it is suggested that you print it and take it to the Meet for reference.

*** Your details ***

Name: Agnes Citizen
ASCII Name: Agnes Citizen
Team: Diving Queensland

Team2:

Gender: Female Born: 2004

Coach: A Foreigner

Email: admin@divingqld.org.au

*** Your dive sheets ***

Open Womens 1M

RoundDivePosBoardDDDescription						
1	101	В	1	1.3	Forward Dive	
2	201	В	1	1.6	Back Dive	
3	301	В	1	1.7	Reverse Dive	
4	401	В	1	1.5	Inward Dive	
5	5132	D	1	2.2	Forward 1½ Somersaults 1 Twist	

Open Womens Platform

Round-	Dive	Pos	-Board	DD	Description
1	101	В	5	1.3	Forward Dive
2	201	С	5	1.5	Back Dive
3	612	В	10	1.9	Armstand Somersault
4	5231	D	7.5	2.0	Back 1½ Somersaults ½ Twist
5	403	С	5	2.2	Inward 1½ Somersaults

Good luck at the Meet.

Thank you for using DiveRecorder's On-Line Divesheets system.

http://www.diverecorder.co.uk/onlinesheets/