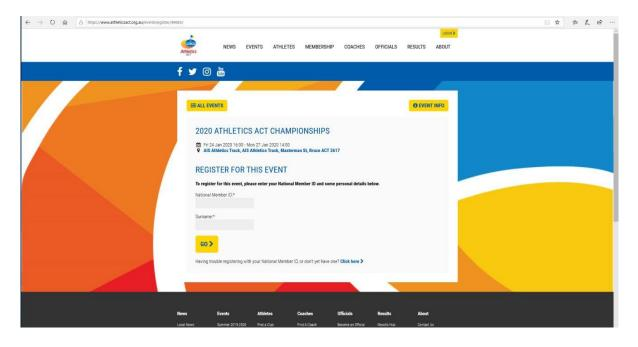
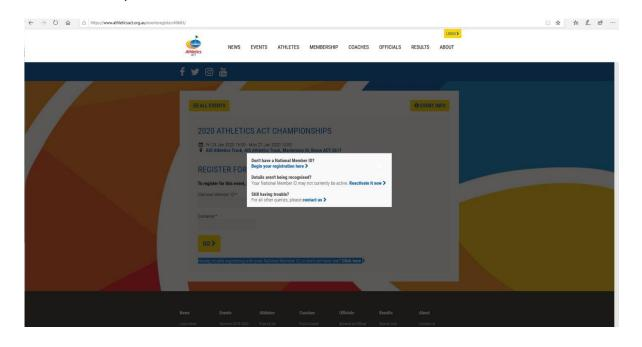
Registering for Athletics ACT Meets Victorian, International Athletes or Athletes Without a National ID

Step 1

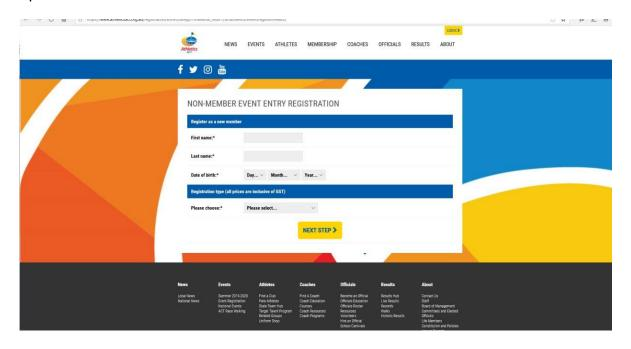
Once you arrive at the first registration page you will notice it asks for your NATIONAL MEMBER ID. As you are not assigned one through Athletics Victoria or as an international you will need to the select the option at the bottom of the page where it says Having trouble registering with your National Member ID, or don't yet have one? Click here



Step 2Now select the option - Don't have a National Member ID?

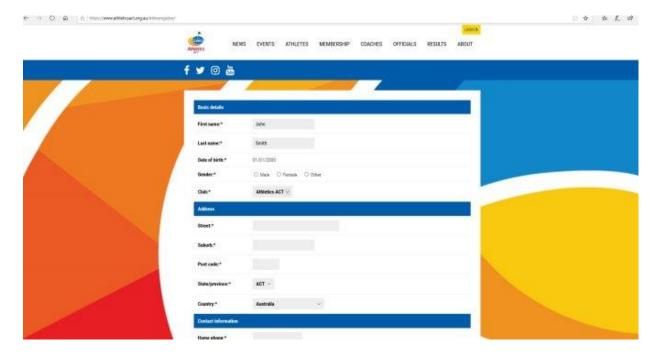


Step 3Complete the NON-MEMBER EVENT ENTRY REGISTRATION



Step 4

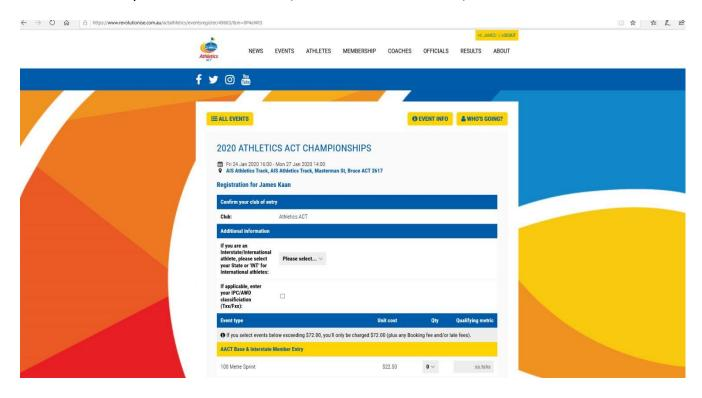
You will be taken to a registration page which will ask for some more details. Please note, for the purposes of this registration page the only club type is Athletics ACT.



Step 5

You will be redirected back to the event registration page where you can complete your registration.

Be sure to select your state association or, if an international athlete, select INT



If you encounter any issues please contact 02 6253 4420 or email info.act@athletics.org.au